

UNIVERSITY OF CAMBRIDGE INTERNATIONAL EXAMINATIONS International General Certificate of Secondary Education

CANDIDATE NAME	1	
CENTRE NUMBER	CANDIDATE NUMBER	
PHYSICS		0625/61

Paper 6 Alternative to Practical

October/November 2010

1 hour

Candidates answer on the Question Paper

No Additional Materials are required.

READ THESE INSTRUCTIONS FIRST

Write your Centre number, candidate number and name in the spaces at the top of the page.

Write in dark blue or black pen.

You may use a pencil for any diagrams, graphs or rough working.

Do not use staples, paper clips, highlighters, glue or correction fluid.

DO NOT WRITE IN ANY BARCODES.

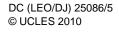
Answer all questions.

At the end of the examination, fasten all your work securely together.

The number of marks is given in brackets [] at the end of each question or part question.

For Exam	iner's Use
1	
2	
3	
4	
5	
Total	

This document consists of 10 printed pages and 2 blank pages.





[Turn over

1 A student is determining the position of the centre of mass of an object using a balancing method.

For Examiner's Use

Fig. 1.1 shows the apparatus used.

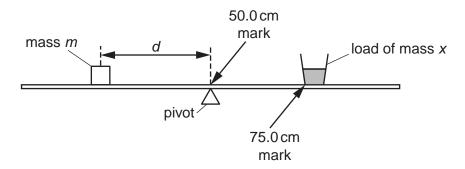


Fig. 1.1

A load of mass x is taped to the metre rule so that one side of the base is exactly on the 75.0 cm mark. The student places a mass m of 30 g on the rule and adjusts its position so that the rule is as near as possible to being balanced with the 50.0 cm mark exactly over the pivot, as shown in Fig. 1.1.

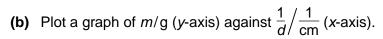
The student records the distance d from the centre of the 30 g mass to the 50.0 cm mark on the rule. He then repeats the procedure using different masses. The readings are shown in Table 1.1.

Table 1.1

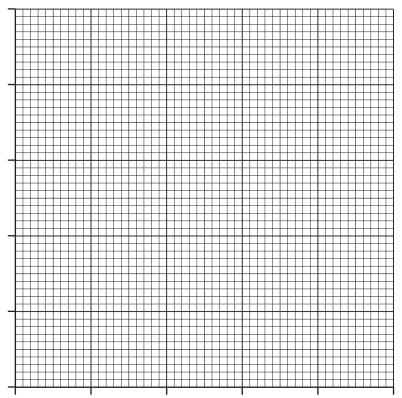
m/g	d/cm	$\frac{1}{d}/\frac{1}{cm}$
30	45.0	
40	34.0	
50	27.0	
60	22.5	
70	19.3	

(a) For each value of d, calculate 1/d and enter the values in the table.

[2]







[4]

(c) Determine the gradient *G* of the graph. Show clearly on the graph how you obtained the necessary information.

(d) Determine the horizontal distance z from the 75.0 cm mark on the rule to the centre of mass of the load using the equation $z = \frac{G - k}{x}$, where $k = 1250 \,\mathrm{g}\,\mathrm{cm}$ and $x = 50 \,\mathrm{g}$.

[Total: 10]

2 The IGCSE class is investigating the rate of heating and cooling of a thermometer bulb.

The apparatus used is shown in Fig. 2.1.

For Examiner's Use

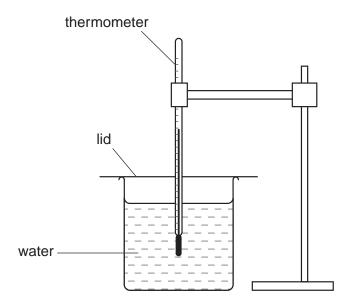
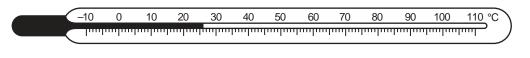


Fig. 2.1

(a) Record the room temperature $\theta_{\rm r}$ shown on the thermometer.



 $Q = \dots [1]$

(b) For the cooling experiment, a student places the thermometer into hot water as shown in Fig. 2.1. When the temperature shown on the thermometer stops rising, she records the temperature θ at time t = 0 s. She removes the thermometer from the water, immediately starts a stopclock, and records the temperature shown on the thermometer at 30s intervals. The readings are shown in Table 2.1.

For Examiner's Use

For the heating experiment, the student takes another thermometer and records the temperature θ shown on the thermometer at time t = 0 s. She places the thermometer in the beaker of hot water, immediately starts the stopclock, and records the temperature shown by the thermometer at 10 s intervals. The readings are shown in Table 2.2.

Table 2.1

t/ θ / 0 74 30 60 60 52 90 45 120 39 150 35 180 33

Table 2.2

t/	θ /
0	25
10	69
20	80
30	81
40	81
50	82
60	82

(')	complete the column neadings in both tables.

Complete the column headings in both tables

(ii) Estimate the time that would be taken in the cooling experiment for the thermometer to cool from the reading at time t = 0 s to room temperature θ_r .

estimated time =	 [1	1	l
	 	- 1	ı

(c) State in which table the initial rate of temperature change is the greater. Justify your answer by reference to your readings.

The initial rate of temperature change is greater in Table	
justification	

.....[1]

(d) If one of these experiments were to be repeated in order to determine an average temperature for each time, it would be important to control the conditions. Suggest two such conditions that should be controlled.

1													
• •	 												

[Total: 6]

[1]

3 The IGCSE class is investigating the current in a circuit when different resistors are connected in the circuit.

For Examiner's Use

The circuit is shown in Fig. 3.1. The circuit contains a resistor **X**, and there is a gap in the circuit between points **A** and **B** that is used for adding extra resistors to the circuit.

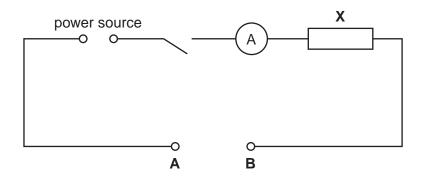


Fig. 3.1

(a) A student connects points ${\bf A}$ and ${\bf B}$ together, switches on and measures the current I_0 in the circuit.

The reading is shown on the ammeter in Fig. 3.2.

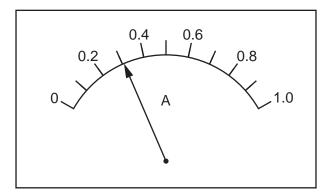


Fig. 3.2

Write down the ammeter reading.

$$I_0 =$$
[1]

(b) The student connects a 3.3Ω resistor between points **A** and **B**, switches on and records the current *I*. He repeats the procedure with a 4.7Ω resistor and then a 6.8Ω resistor.

For Examiner's Use

Finally he connects the 3.3Ω resistor and the 6.8Ω resistor in series between points **A** and **B**, and records the current *I*.

(i) Complete the column headings in the table.

[1]

R/	I/
3.3	0.23
4.7	0.21
6.8	0.18
	0.15

- (ii) Write the combined resistance of the 3.3Ω resistor and the 6.8Ω resistor in series in the space in the resistance column of the table. [1]
- (c) Theory suggests that the current will be $0.5 I_0$ when the total resistance in the circuit is twice the value of the resistance of resistor **X**. Use the readings in the table, and the value of I_0 from (a), to estimate the resistance of resistor **X**.

estimate of the resistance of resistor **X** =[2]

(d) On Fig. 3.1 draw two resistors in parallel connected between **A** and **B** and also a voltmeter connected to measure the potential difference across resistor **X**. [3]

[Total: 8]

4 The IGCSE class is investigating the reflection of light by a mirror as seen through a transparent block.

For Examiner's Use

Fig. 4.1 shows a student's ray-trace sheet.

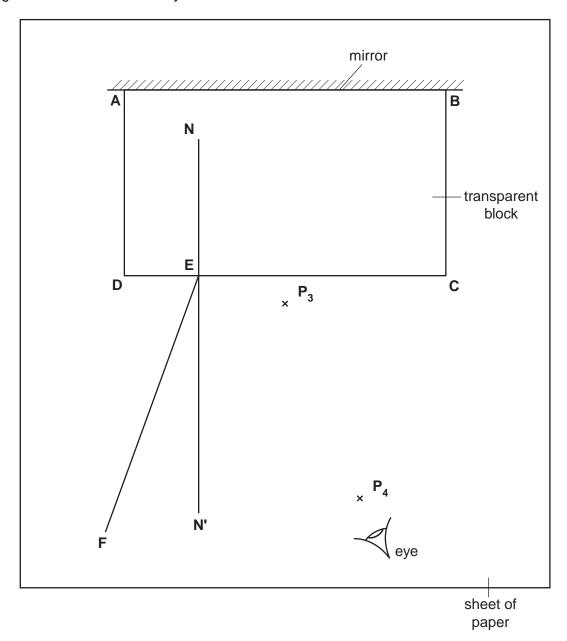


Fig. 4.1

(a) A student draws the outline of the transparent block ABCD on the ray-trace sheet. He draws the normal NN' to side CD. He draws the incident ray EF at an angle of incidence $i = 20^{\circ}$. He pushes two pins P_1 and P_2 into line EF and places the block on the sheet of paper. He then observes the images of P₁ and P₂ through side CD of the block from the direction indicated by the eye in Fig. 4.1 so that the images of P₁ and P₂ appear one behind the other. He pushes two pins P_3 and P_4 into the surface, between his eye and the block, so that P_3 , P_4 and the images of P_1 and P_2 , seen through the block, appear in line. (The plane mirror along side **AB** of the block reflects the light.) The positions of P_3 and P_4 are marked on Fig. 4.1. On line EF, mark with neat crosses (x) suitable positions for the pins P_1 and P_2 . Continue the line EF so that it crosses CD and extends as far as side AB. Draw a line joining the positions of P_4 and P_3 . Continue the line so that it crosses CD and extends as far as side AB. Label the point G where this line crosses the line from P_1 and P_2 . [4] (iv) Measure the acute angle θ between the lines meeting at **G**. θ = (v) Calculate the difference $(\theta - 2i)$. $(\theta - 2i) = \dots [2]$ (b) The student repeats the procedure using an angle of incidence $i = 30^{\circ}$ and records the value of θ as 62°. (i) Calculate the difference $(\theta - 2i)$. $(\theta - 2i) = \dots$ Theory suggests that $\theta = 2i$. State whether the results support the theory and justify (ii) your answer by reference to the results. statement[3] (c) To place the pins as accurately as possible, the student views the bases of the pins. Explain briefly why viewing the bases of the pins, rather than the tops of the pins, improves the accuracy of the experiment.

[Total: 10]

For

Examiner's Use

For Examiner's Use

- .	10005 1 1 1 1 1 1 1 1	taken for ice cubes to melt when placed in wa
The	e IGCSE class is investigating the time	·
Eac	ch student is able to use glass beakers, a thermometer, a stopclock, a measuring cylinder, an electronic balance, a supply of ice cubes of different size a supply of cold water, a stirrer,	es,
and	a method of heating the water dany other common laboratory appara	tus that may be useful.
A st		t of the mass of ice cubes on the time they tak
(a)	Suggest three possible variables that	t should be kept constant in this investigation.
	1	
	2	
(b)	3 In the table below, write the names	
(b)	In the table below, write the names order to take readings in this investig	of three items of apparatus that are necessal
(b)	In the table below, write the names order to take readings in this investig quantity that the item measures.	of three items of apparatus that are necessal gation. In the second column of the table write
(b)	In the table below, write the names order to take readings in this investig quantity that the item measures.	of three items of apparatus that are necessal gation. In the second column of the table write
(b)	In the table below, write the names order to take readings in this investig quantity that the item measures.	of three items of apparatus that are necessal gation. In the second column of the table write
(b)	In the table below, write the names order to take readings in this investig quantity that the item measures.	of three items of apparatus that are necessar gation. In the second column of the table write quantity measured
(b)	In the table below, write the names order to take readings in this investig quantity that the item measures.	of three items of apparatus that are necessal gation. In the second column of the table write
(b)	In the table below, write the names order to take readings in this investig quantity that the item measures.	of three items of apparatus that are necessar gation. In the second column of the table write quantity measured
(b)	In the table below, write the names order to take readings in this investig quantity that the item measures.	of three items of apparatus that are necessar gation. In the second column of the table write quantity measured
(b)	In the table below, write the names order to take readings in this investig quantity that the item measures.	of three items of apparatus that are necessar gation. In the second column of the table write quantity measured
(b)	In the table below, write the names order to take readings in this investig quantity that the item measures.	of three items of apparatus that are necessar gation. In the second column of the table write quantity measured
(b)	In the table below, write the names order to take readings in this investig quantity that the item measures.	of three items of apparatus that are necessar gation. In the second column of the table write quantity measured

BLANK PAGE

BLANK PAGE

Permission to reproduce items where third-party owned material protected by copyright is included has been sought and cleared where possible. Every reasonable effort has been made by the publisher (UCLES) to trace copyright holders, but if any items requiring clearance have unwittingly been included, the publisher will be pleased to make amends at the earliest possible opportunity.

University of Cambridge International Examinations is part of the Cambridge Assessment Group. Cambridge Assessment is the brand name of University of Cambridge Local Examinations Syndicate (UCLES), which is itself a department of the University of Cambridge.